

#### Tutorial: HR & Payroll Information in MyGJU

Feras Al-Hawari, Anoud Alufieshat, and Mohammad Habahbeh



# Employee Login to the MyGJU Portal

https://mygju.gju.edu.jo 1. Type the MyGJU [1-3] URL in your browser الحامعة الألمانية الأردنية MyGJU German Jordanian University Username: 2. Enter your GJU Email username mygju.email without the @ Password: 3. Enter your GJU Email password Login as Student Login as Employee Please enter your GJU Email credentials to login Powered by the Information Systems and Technology Center

## Login Notes

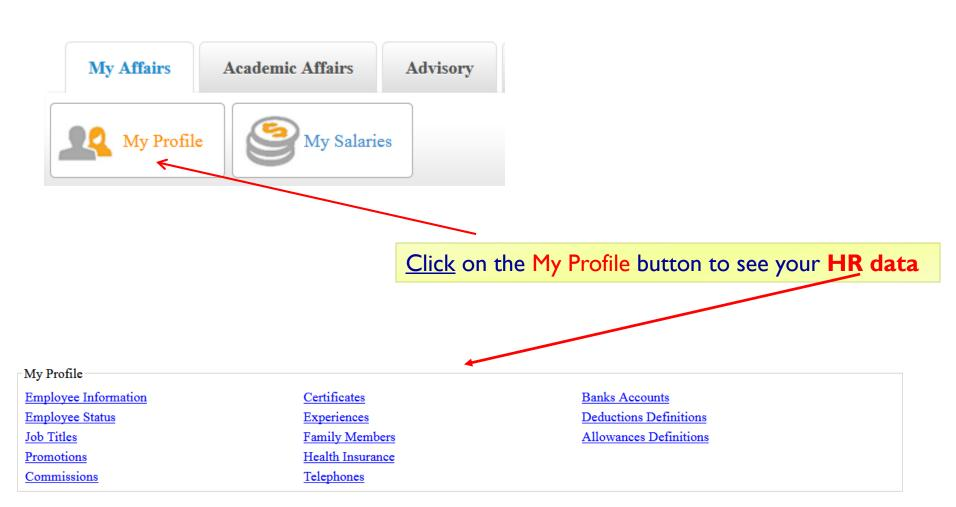
Note 1: If your password is not complex (i.e., weak), then follow these steps:

- 1. Login to your Email using the GJU Web Mail at https://mail.gju.edu.jo/owa
- 2. Go to Options (gear icon on the right), then select the Change Password section
- 3. Enter your current password and your new complex password (note that complex passwords are at least 8 capital and small characters with symbols (e.g., @\$&.-\_) and numbers)
- 4. Confirm your new password and sign out

**Note 2:** If nothing works, then check with the computer center to make sure your account is properly setup

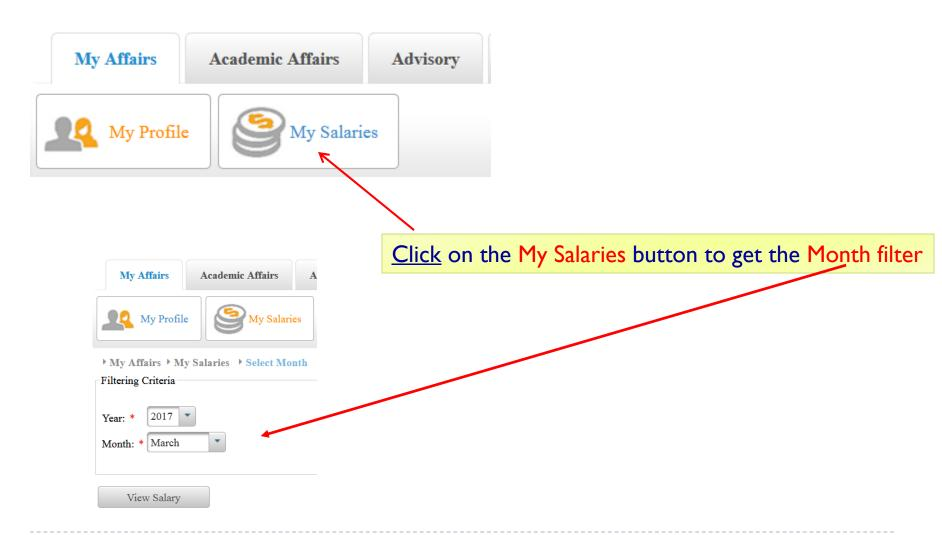


#### Accessing your HR Data



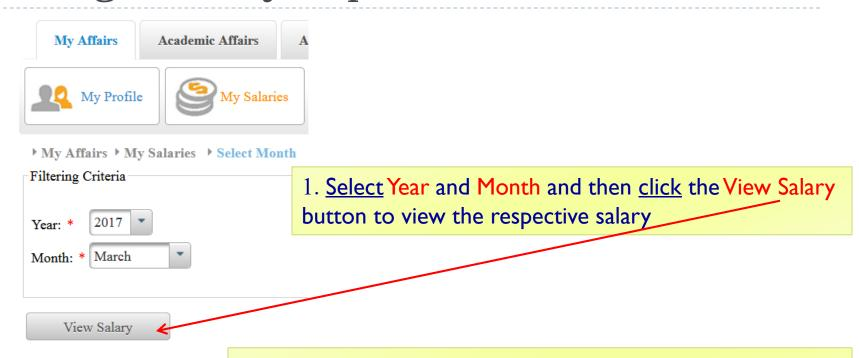


## Accessing your Salaries





#### Viewing a Salary Slip

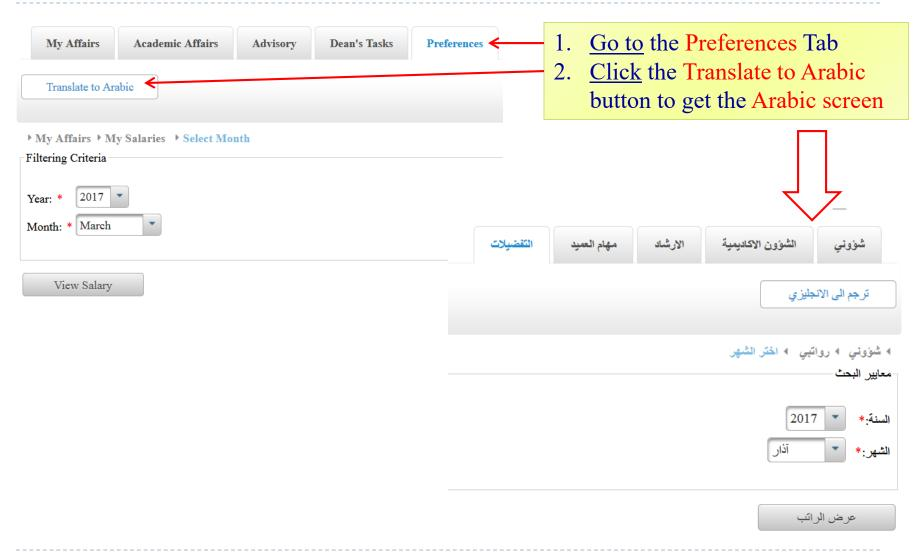


**Note:** Since the system is new and there is no historical data, you will only be able to see you salaries starting from March, 2017 onwards



## Language Preferences

7





#### References

- 1. MyGJU. Available from <a href="https://mygju.gju.edu.jo">https://mygju.gju.edu.jo</a> [last accessed June, 2019].
- 2. F. Al-Hawari, A. Alufeishat, M. Alshawabkeh, H. Barham, and M. Habahbeh. The software engineering of a three-tier web-based student information system (MyGJU). Computer Applications in Engineering Education, 2017 Mar, 25(2):242-263.
- 3. F. Al-Hawari. MyGJU student view and its online and preventive registration flow. International Journal of Applied Engineering Research, 2017, 12(1):119-133.